### Date 29 August 2023

Photo 1. Tree position and areas of concern.

Drilling 1 to 6

Drilling 7 to 10

# Private garden

Public footpath

# Photo 2 – drilling 1



Photo 2 – Drilling 2



Photo 3 – drilling 3



Photo 4 – drilling 4 and noting fruiting body above.




Photo 5 – drilling 5




Photo 6 – drilling 6



Photo 7 – drilling 7






Photo 8 – drilling 8





## Photo 10 – drilling 10




Photo 11 – drilling 11. Small area of bark killing.






Photo 12 – drilling 12. Large area of bark killing and thin layer of new wood.



Photo 13 – areas of concern. Mid trunk. Drilling 7 to 10.



Photo 14 – areas of concern. Upper trunk. Drilling 1 to 6.

Photo 15 – disused nesting cavity.

